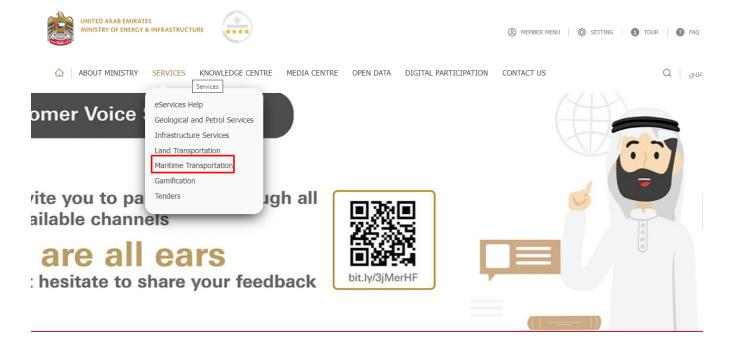
User Manual

Request to Pleasure boat services

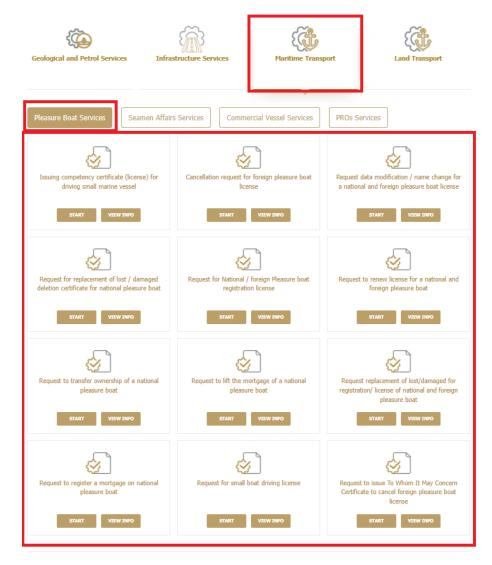
V 1.0

2021

- 1. Open MOEI website: https://www.moei.gov.ae
- 2. From the home page, go to "Services" tab, then choose "Maritime Transportation".



- 3. From Services Directory, choose the category "Maritime Transportation".
- 4. Then select the Sub category "Pleasure boat services" ,thin choice the service you need.



- 5. you can view the service Info or start the service immediately by clicking on Start Button
- 6. Then it will redirect you to the Login page, you can login by email registered and password or using UAE PASS.

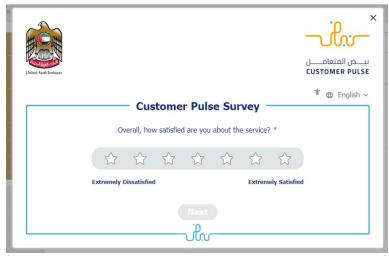


7. Fill the applicantion Information.

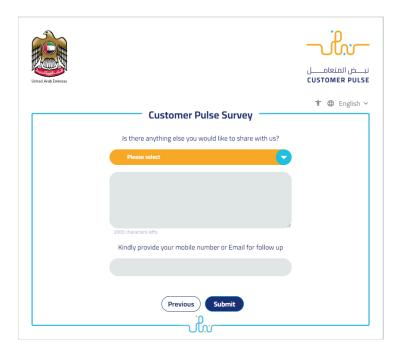
REGISTER PLEASURE BOAT- NEW

Step 2 of 2: Fill all the required feilds (*) then submit and finish the application: Required Documents to complete this application: User Guidance BASIC DETAILS* Registration Centre * Your Application will be Processed in the Selected Registration Centre --Please Select--Port Of Registry Port Registry Date Hull Identifiaction No **Hull Color** --Please Select----Please Select--Boat Name Arabic Boat Name English IMO No. Previously Registered No. of Passenger Owner Type Yes No --Please Select--Insurance End Date Insurance Start Date Builder Name **Built Year** *** *** UPLOAD ATTACHMENTS *

- 8. Upload the needed documents.
- 9. Submit the request by click on "Submit".
- 10. Fill the satisfaction survey about the eService, when the following pop-up shows up:







- 11. When the request is approved by the ministry, then an email notification will be sent automatically to the customer in order to pay the fees through the electronic service
- 12. Also, you can find, view and download all your reports, certificates and receipts from the end user dashboard.

